
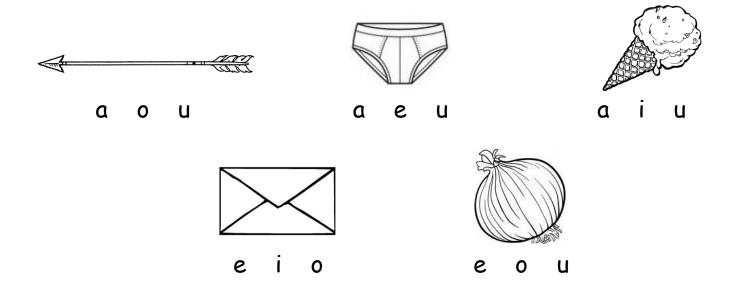
Name:

Draw a line to match the big letters to its corresponding small letters.




Encircle the beginning sound of each picture.




## Practice Writing

<u> </u>	 	 
/	 	 
(	 	 
)	 	 

Color the object with **BLUE** if it is for boys and **PINK** if it is for girls.



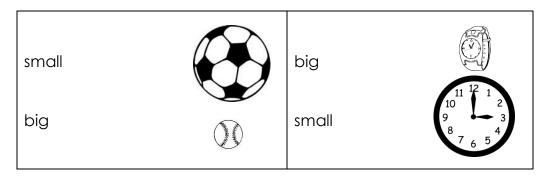
Color the object that has the same shape as the one first column.




Draw the shape.

square	triangle	heart
	5	
circle	rectangle	oval


Match each picture with its correct size.



Color the big object and encircle the short object.



Color the tall object and box the short object.



Date:\_\_\_\_\_

Total Score: \_\_\_\_\_

Parent's Signature: \_\_\_\_\_